

Genome Sequencing - Sequencing-by-Synthesis Method

Precision drives for fast and precise flow cell scanning in XYZ-directions and Piezo-based flow actuators for flow cells & other microfluidic cartridges



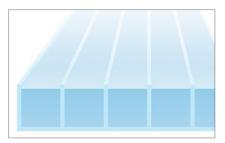


Sequencing-by-Synthesis Method

The Sequencing-by-Synthesis method, also known as Solexa-Illumina-method, is the most widespread method among all Next-Generation-Sequencing methods (NGS). It was used to identify the RNA fingerprint of the SARS-COV2 virus in January 2020 in a research institute in Wuhan. Since then, this RNA fingerprint measurement has frequently been repeated in research institutes all over the world. And today this NGS method is used worldwide day-by-day to continuously monitor the SARS COV2 virus for mutations.

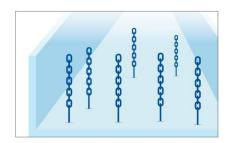
In addition to microfluidic flushing and washing cycles, as also used by the other methods, e.g. the semiconductor-method and the nanopore-method, the Sequencing-by-Synthesis method is based on very precise and fast XYZ-optical image scanning of the whole sample area.

To reduce turbulence and to achieve laminar flows at high speed flushing and washing cycles, flow cells with several parallel channels are used. Typical channel width is some millimetres. This microfluidic pumping and sucking can be done fast, precise and reliable by piezo-based actuators in form of membrane pump plates, benders or tubes.



Channels in a flow cell

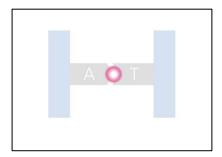
The whole genome is put to many shorter pieces by the shot-gun technique, these pieces are PCR amplified, then split to single strands (oligo strands) and finally attached to the bottom of the flow cell.



Oligo strands attached to the bottom of a flow cell channel

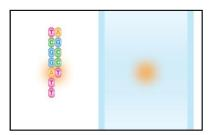
From here the stepwise recombination of base pairs starts vertically and each recombination is indicated by a

fluorescence signal. The base pairs contain four different nucleotides to result in four different fluorescence colors.



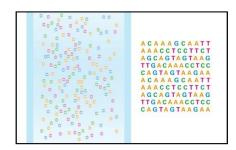
Recombined base pair read out by optical fluorescence signal

After each nucleotide flushing the read-out of the whole flow cell has to be done by a XY-scan with all four laser excitation wavelengths. For this purpose a fast and precise motion drive combination for the laser excitation and read-out in every XY-position and at the correct Z-level is needed. Comprising a Z-focus adjustment in every XY-coordinate and then scanning the XY-plane typically in a meander-like style.



Thymin fluorescence of a base pair at one strand position

This results in a two-dimensional fluorescence data set after each flushing & washing cycle. Each fluorescence signal represents one nucleotide in a recombined base pair.



Resulted data set after one flushing & washing cycle

Physik Instrumente (PI) GmbH & Co. KG, Auf der Roemerstrasse 1, 76228 Karlsruhe, Germany Phone +49 721 4846-0, Fax +49 721 4846-1019, Email info@pi.ws, www.pi.ws



Motion Solutions from PI

For the XYZ-scanning three drives are needed and typically in addition a rotary drive to correctly position the whole flow cell after cell exchange in the device. This means, in total four precision drives are needed:

 Z-drive (focus drive). Typical requirements are: max. stroke >5 mm; max. speed >25 mm/s; payload >500 g; repeatability <300 nm; accuracy <3 μm



Voice coil drives

XY-drives (sample stage). Typical requirements are: max. travel range >100 mm x 100 mm; max. speed >200 mm/s; payload >2 kg; repeatability <500 nm; accuracy <3 μm; step & settle in raster scan 1,5 mm in < 40 ms.</p>



3-phase magnetic direct drives, piezo motor stages

Rotary-drive (sample alignment after exchange). Typical requirements are: max. stroke >10°; max. speed >5°/s; payload >0,5 kg; repeatability <0,1 mrad; accuracy <1 mrad</p>





DC motor drives, 3-phase magnetic direct drives

Piezo actuators from PI

■ Piezo actuators operate at frequencies of up to several kHz and are ideally suited for milli-, micro- and nanodispensing applications: They can switch valves directly, work against a closing spring or a flexible tube for volume displacement and propel liquids within a microfluidic reaction volume − like a membrane pump.



PICMA® Stack Multilayer Piezo Actuators



PICMA® Chip Actuators



PICMA® Multilayer Bender Actuators



Piezoelectric Components



Miniaturized Piezo Components



Piezo Actuators and Components for Pumping Applications



Headquarters

GERMANY

Physik Instrumente (PI) GmbH & Co. KG Auf der Roemerstrasse 1 76228 Karlsruhe

Phone +49 721 4846-0 Fax +49 721 4846-1019 info@pi.ws

www.pi.ws

PI miCos GmbH

Freiburger Strasse 30 79427 Eschbach Phone +49 7634 5057-0 Fax +49 7634 5057-99 info@pimicos.com www.pi.ws

PI Ceramic GmbH

Lindenstrasse 07589 Lederhose Phone +49 36604 882-0 Fax +49 36604 882-4109 info@piceramic.com www.piceramic.com

ACS Motion Control

ISRAEL

ACS Motion Control Ltd.
Ramat Gabriel Industrial Park
1 Hataasia St.
Migdal HaEmek, 2307037
POB 984
Phone +972-4-6546440

Fax +972-4-6546443 info@acsmotioncontrol.com www.acsmotioncontrol.com

© Physik Instrumente (PI) GmbH & Co. KG

All contents, including texts, graphics, data etc., as well as their layout, are subject to copyright and other protective laws. Any copying, modification or redistribution in whole or in parts is subject to a written permission of PI

Although the information in this document has been compiled with the greatest care, errors cannot be ruled out completely. Therefore, we cannot guarantee for the information being complete, correct and up to date. Illustrations may differ from the original and are not binding. PI reserves the right to supplement or change the information provided without prior notice.







PI Subsidiaries

USA (East) & CANADA

PI (Physik Instrumente) L.P. Auburn, MA 01501 www.pi-usa.us

USA (San Francisco Bay Area)

PI (Physik Instrumente) L.P. Sausalito, CA 94965 www.pi-usa.us

ITALY

Physik Instrumente (PI) S. r. I. Bresso

www.pionline.it

FRANCE

PI France SAS Aix-en-Provence www.pi.ws

JAPAN

PI Japan Co., Ltd. Tokyo www.pi-japan.jp

CHINA

Physik Instrumente (PI Shanghai) Co., Ltd. Shanghai www.pi-china.cn

SOUTHEAST ASIA

PI (Physik Instrumente)
Singapore LLP
Singapore
www.pi-singapore.sg
For ID / MY / PH / SG /TH /VNM

USA (West) & MEXICO

PI (Physik Instrumente) L.P. Irvine, CA 92620 www.pi-usa.us

UK & IRELAND

PI (Physik Instrumente) Ltd. Cranfield, Bedford www.physikinstrumente.co.uk

NETHERLANDS

PI Benelux B.V. Sint-Oedenrode www.pi.ws/benelux

SPAIN

Micos Iberia S.L. Vilanova i la Geltrú www.pimicos.es

Pl Japan Co., Ltd. Osaka www.pi-japan.jp

Physik Instrumente (PI Shanghai) Co., Ltd.

Beijing www.pi-china.cn

TAIWAN

Physik Instrumente (PI) Taiwan Ltd. Taipei www.pi-taiwan.com.tw

KOREA

PI Korea Ltd. Seoul www.pikorea.co.kr